


booklet

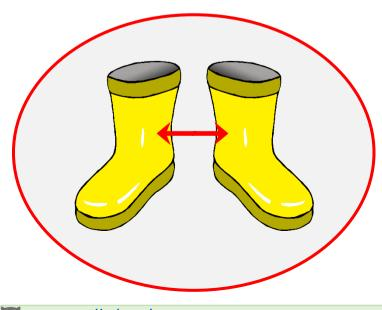



Circle the pictures that use the (air) sound.












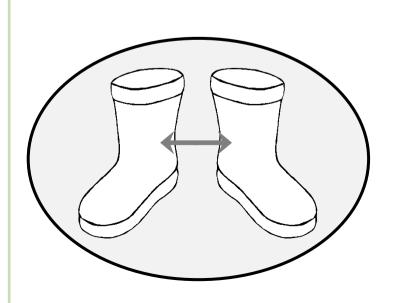



Colour the pictures that use the **air** sound.











Circle the **air** sound.

igh

air

00

d


air

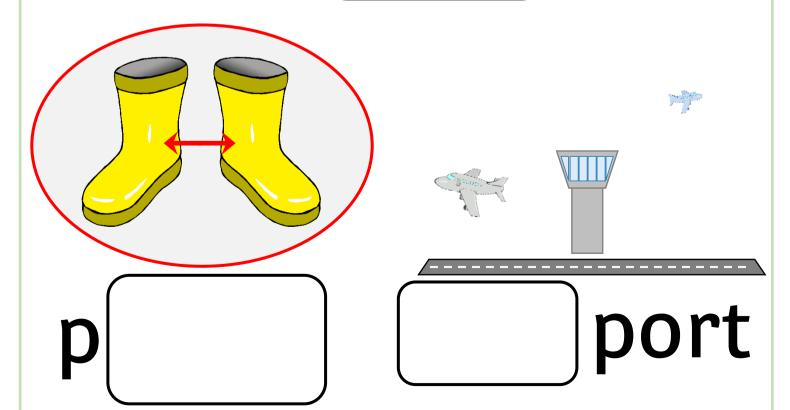
air

air


## Practise writing **QI**r.

Write air and then read the word.

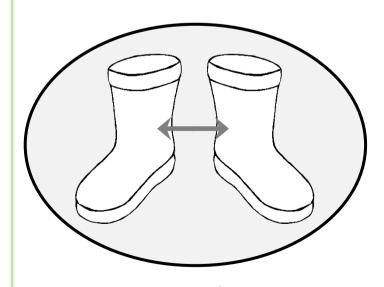




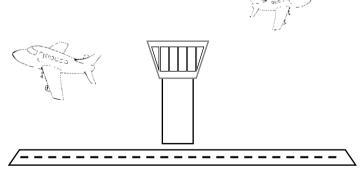
Read the words and **colour** the pictures.



## hair







airport

Match the word with the picture.

hair

pair


bee

cat

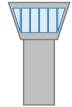
pan

airport



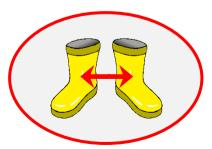












Name: Write the words for the pictures. Tick the  $\operatorname{\mathfrak{air}}$  words  $\checkmark$ 

Name:	
Write the words for the pictures. Tick the $\operatorname{\mathfrak{air}}$ words $\checkmark$	
The state of the s	
www.littleowlsresources.com	© 2020 Little Owls Resources

Name: Read all the words. Tick the ones that are real. airf fair hair zair airp iair airl chair repair sair

Name: Read the words and draw pictures for them. chair funfair hair pair