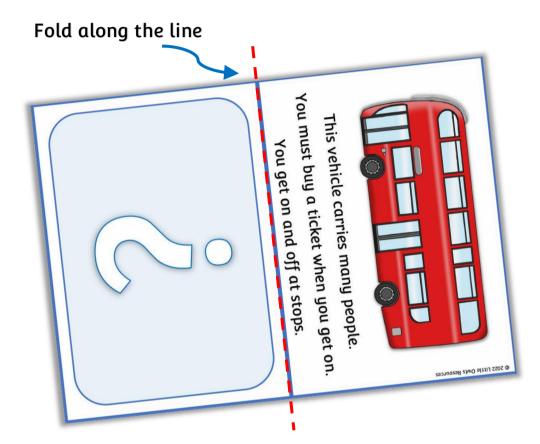
Transport Descriptions


Children to look at the individual images laid out in front of them. Teacher to read a description without showing the children the card. Children to guess which mode of transport is being described to them!







© 2022 Little Owls Resources




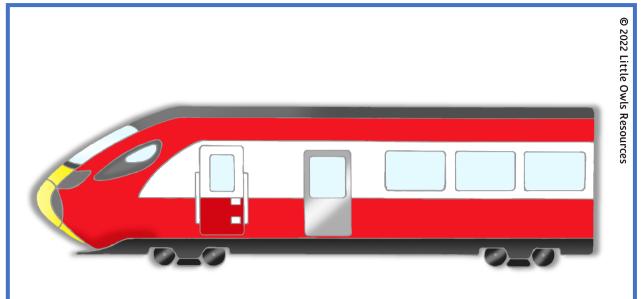
© 2022 Little Owls Resources

This vehicle carries many people.

You must buy a ticket when you get on.

You get on and off at stops.






This vehicle carries many people.

You get on and off at stations.

This vehicle moves on tracks.






© 2022 Little Owls Resources

This vehicle has large wheels.

This vehicle pulls along heavy loads.

This vehicle is used on a farm.






This vehicle has flashing lights.

This vehicle is used in emergencies.

This vehicle drives to a hospital.






This is a small vehicle.

You must move it yourself.

It only has space for one person.




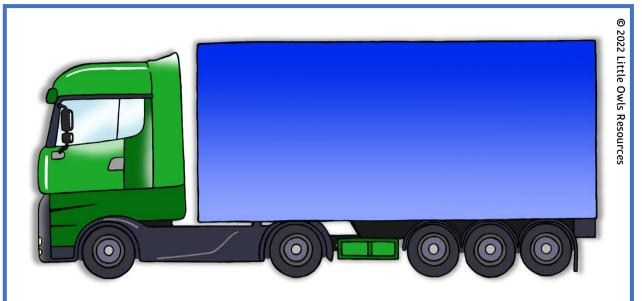


This vehicle has flashing lights.

This vehicle is used in emergencies.


This vehicle carries firefighters.





This vehicle moves on the road.
This is a large vehicle.

This vehicle carries lots of items in the back.






This is a noisy vehicle.

It only has space for one person.

You must wear a helmet to drive this.







This vehicle has flashing lights.

This vehicle is used in emergencies.

This vehicle carries police officers.






This is a very large vehicle.

This vehicle has many small windows.

This vehicle can fly.




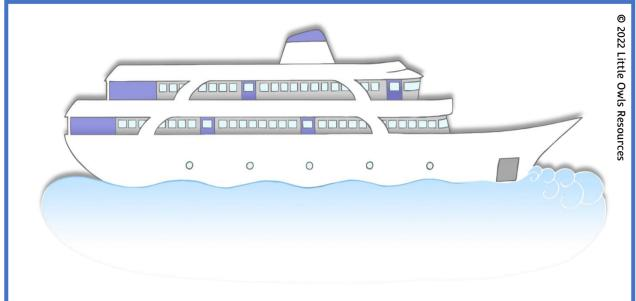


This vehicle moves on the road.

It has room for a small group of people.

There are many of these on the roads.





This is a very large vehicle.

It has many windows.

This vehicle moves through the water.

