





My








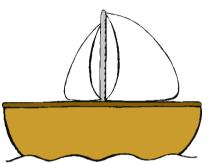


booklet

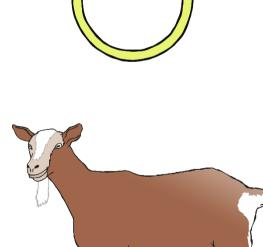


Circle the pictures that use the  $(\mathbf{OQ})$  sound.



















## Colour the pictures that use the ${\bf OQ}$ sound.













Circle the OQ sound.

g t oa


oa ai

h p

X oa

## Practise writing 0a.























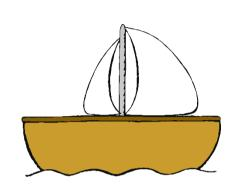



00

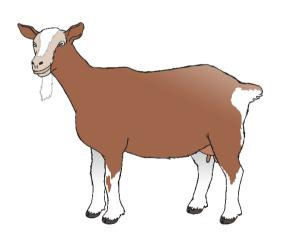
Oa


00

Write  $\mathbf{OQ}$  and then read the word.

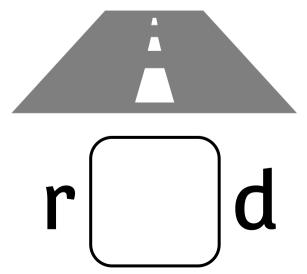














Read the words and **colour** the pictures.



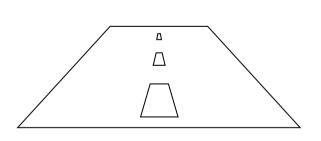
boat



coat







road

Match the word with the picture.

goat



ring




cat



book



coat



boat



Name: Write the words for the pictures. Tick the **OQ** words. ✓ www.littleowlsresources.com © 2020 Little Owls Resources

Name:			
Write the words for the pictures. Tick the <b>OQ</b> words. ✔			
and www littl	leowlsresources com		© 2020 Little Owls Resources

Name: Read all the words. Tick the ones that are real. foaz soap toap poam oak loat noak oat loaf loag www.littleowlsresources.com © 2020 Little Owls Resources

Name: Read the words and draw pictures for them. soap goal